ABU DHABI HOTEL PERFORMANCE REPORT

دائـرة الـثقـافـة والـسياحـة DEPARTMENT OF CULTURE AND TOURISM



JANUARY 2023

NOTE TO READERS

THIS REPORT IS STRICTLY PRIVATE, CONFIDENTIAL AND PERSONAL TO ITS RECIPIENTS AND SHOULD NOT BE COPIED, DISTRIBUTED OR REPRODUCED IN WHOLE OR IN PART, NOR PASSED TO ANY THIRD PARTY. DCT ABU DHABI SHALL NOT BE HELD ACCOUNTABLE TO THE REQUESTOR REGARDING ALTERATIONS MADE TO THE DATA AS A RESULT OF UPDATING PROCESS

PLEASE NOTE THAT SINCE JAN 2023, DCT ABU DHABI DECOMMISSIONED ITS LEGACY HOTEL E-REVENUE SYSTEM AND MIGRATED TO DAILY HOTEL SYSTEM FOR MONTHLY AND OTHER REPORTING PURPOSES. HENCE, WE URGE CAUTION WHILE COMPARING THE CURRENT PERFORMANCE WITH ANY HISTORICAL HOTEL PERFORMANCE REPORTS PUBLISHED ON DCT'S OFFICIAL WEBSITE AND/OR ON OPEN DATA PLATFORM.

PLEASE NOTE THAT DUE TO INCOMPLETE DATA FROM ONE OF THE HOTELS IN AL AIN, AL AIN'S HOTEL GUEST & GUEST NIGHT VOLUMES MAY BE UNDERSTATED UPTO 12%, WHILE ITS ARR & REVPAR MIGHT BE SLIGHTLY OVERSTATED DUE TO SUBMISSION OF PARTIAL DATA



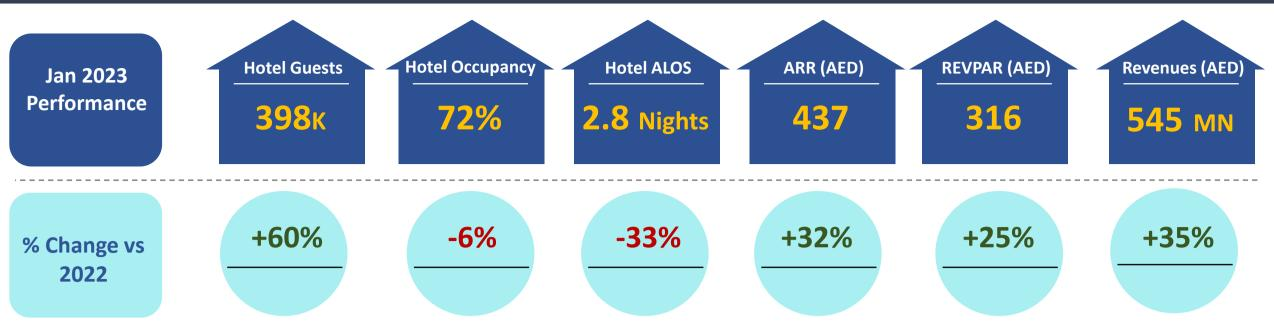
ABU DHABI HOTEL PERFORMANCE

JANUARY 2023

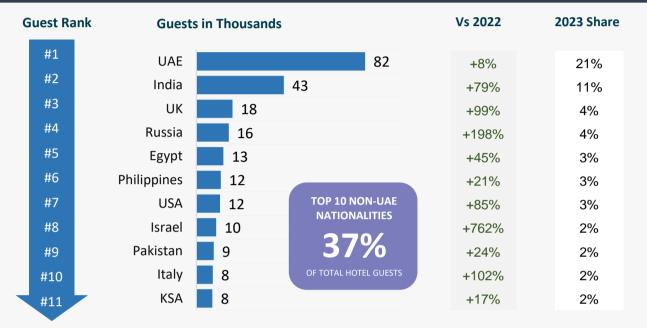
دائـرة الـثقـافـة والـسياحـة DEPARTMENT OF CULTURE AND TOURISM



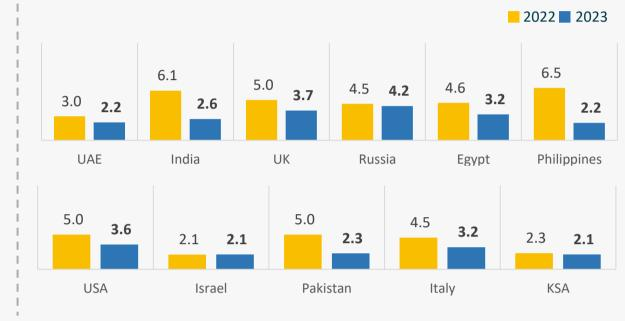
OVERALL PERFORMANCE – JAN 2023



TOP HOTEL GUEST NATIONALITIES – JAN 2023*



ALOS ACROSS TOP NATIONALITIES – JAN 2023*



PERFORMANCE BY REGIONS – JAN 2023

JAN 2023	АВ	J DHABI	AL	. AIN	AL DHAFRA		
Key Indicators	Actuals	% Change vs. 2022	Actuals	% Change vs. 2022	Actuals	% Change vs. 2022	
Guests (K)	360	+65%	27	+29%	10	+14%	
Occupancy	75%	-3%	59%	-20%	41%	-31%	
ALOS (Nights)	2.8	-34%	2.0	-37%	2.6	-33%	
Total Rev(M AED)	498	+38%	19	-10%	28	+42%	

ARR (AED)	435	+32	.%	272	+4%	85	7	+67%				
REVPAR (AED)	326	+28	8%	160	-17%	34	8	+15%				
	Notes: Guest & revenue values are rounded off to their nearest value											
PERFORMANCE BY STAR-RATINGS – JAN 2023												
JAN 2023	5-STAR H	DTELS	4-STAR HOTELS		1-3 STAR HOTELS		HOTEL APARTMENTS					
Key Indicators	Actuals	% Change vs. 2022	Actuals	% Change vs. 2022	Actuals	% Change vs. 2022	Actuals	% Change vs. 2022				
Guests (K)	175	+66%	124	+61%	61	+67%	38	+28%				
Occupancy	69%	+3%	76%	-11%	66%	-23%	82%	-3%				
ALOS (Nights)	3.0	-28%	2.2	-37%	1.9	-48%	5.2	-23%				
Total Rev(M AED)	394	+53%	77	+9%	28	-10%	47	+7%				

+20%

315

217

ARR (AED)

REVPAR (AED)

640

441

+36%

+18%

260

11%